Year 12 A-Level Art & Photography Summer Transition Project

What?

Create a visual art/photography journal (depending on specialism) which reflects aspects of your own life and personality in a small A5 sketchbook or altered book.

How?

Artists - Use a combination of drawings, paintings and text/words to illustrate the suggested themes using a range of materials, techniques and processes. Photographers – use B&W or colour based on your preference – think about image sizes. You may use words too.

Why?

To develop and refine your observational drawing skills by looking more closely at things around you that you see every day, and to explore skills in creating drawings from imagination. Photographers will have the chance to document what is around them in creative ways and viewpoints.






Sketchbook and Journal ideas


To begin with you will need a sketchbook which you could potentially make yourself, but otherwise, if you are using a ready made sketchbook, try to use one that is no bigger than A5 in size to create your journal as this is a good size. It's can be easy to make your own - look at some of these examples for ideas. Just use whatever you have available at home. Check out the links and look on YouTube for ideas linked to handmade sketchbooks.



You can use an old, damaged or unwanted paper or hordback book and draw on top of the pages and words







Cardboard cover folded in half with a range of papers inside. Bound together by wrapping some string or an elastic band around the middle.



Create an accordion or concertina journal by folding and gluing paper into a long strip.



https://www.accessart.org.uk/sketchbooks-an-online-course-for-children-families-parents-te achers/?fbclid=lwAR0eXgOhXUnmJdtsLP-0-SaSrYINphDO0pQP2KIcHuOGrEHLQMQpDJc2IYk



What will I draw/photograph?

Each double page will have a theme (I have given you 30) which should keep you busy over the summer. You can draw from direct observation, use your own photos or find images on the internet to draw as inspiration. Look at the slides below with artists who use sketchbooks and journals.

Bring your finished book in first week back in September.














You can also collage things into your journal and draw on top of them!



Receipts Tickets Wrappers Scrap paper Envelopes Postcards Flyers Newspapers



Page inspiration and layout ideas



You can use small titles using a relevant font as a way to give context to your page.

Use annotation to write notes or add further information about the things you have drawn/photographed.

Use more than one media or technique per double page. Try using different techniques, such as cross hatching, continuous line, detailed tonal studies, etc.



You can write down the location, date and the time that you do your page entry.



Think carefully about layout and composition. Some pages can be filled with images and others can have lots of empty space.

Think about literacy when you annotate your pages, and use text and words to create a flow and visual story which travels across different pages. Use a range of different size drawings on the page and add small images and boxes.



Jose Naranja

Jose Naranja turns ordinary notebooks into highly detailed works of art. The artist uses watercolours, stamps, writing, elements of photography and drawings to turn each notebook into a one of a kind masterpiece.



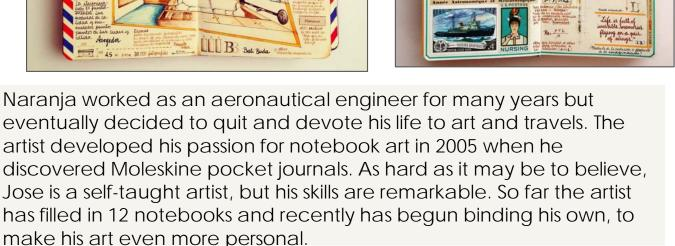
http://josenaranja.blogspot.com/

https://www.thisiscolossal.com/2018/04/hand made-sketchbooks-by-jose-naranja/











Frida Kahlo

Frida Kahlo's life was expressed through her work. A chronological look at her artwork provides an understanding of the events that changed her life: her passions, motivations, disappointments, and desires. Painting was therapeutic for her, however, writing and keeping a diary also helped her to establish a relationship with herself, and to find a way of expressing her afflictions during the final 10 years of her life.






Kahlo found that writing, as well as painting, was useful not just for communicating with her family and friends – but also as a way of connecting with her own feelings, conveying her ideas on her artistic practice, and expressing her worries and pains, both physical and emotional.



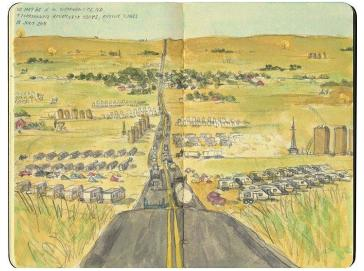














Guillermo Del Toro



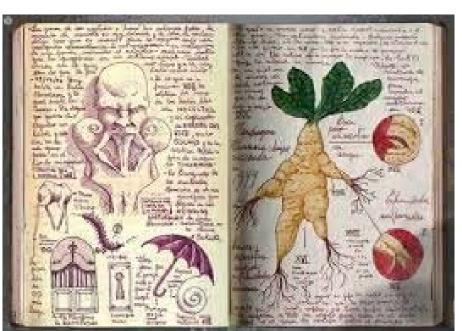
"Il Labourto" uran al insiste palo en uga de las modas al imino. Ono una "quia" porce que la vive avenatre el labours for. El fumbre ciego le cueta lo Valenin for I lumbre ciego le custa la bistoria mila fran pore France P/pijaro. allonia al abielo en lugar de a la vieta

- a lugar de sur popo crean sur horbrede notient - a lugar de sur popo crean sur horbrede notient - a 2. M. J. ma la roy an off court instruction - a HB.2. I agate actas en al troll horther. - Cl abulo quelo ciego po finst, peus de que lostor estaba?? I peusonaja de Hichal constor? - Cl mutheor de la muy las una gota de sagre - los poulos so? O La muy instructione que huse en establica cabat have a la ciella de tobaito. Cl interim de la muy hay una lleve que and la rabitación secla can el conto de las con la rabitación secla can el conto de las pour la rabitación secla can el conto de las pour la contracta can al conto de las pour la contracta can al conto de las pour la contracta las pour pour y ma coma do a la conto ter huser has es la contracta las pour las hodor @ Usondo las homeniatos 20 line y les de su

esconde debajo de la coma marrie () Majar al nue. - Si inito Oy Ogmo pter de veriedad france is a day was provided france to be day was provided as the state of the stat - Que Mare puede ser mar que el inrector (??) y como - Sera wa muy la que muneos de macha (??) (el muno) re oge estanci fonografio ?? puer que sea de y si

- this libet a never, lower a Store Spilling y me by ly not gour la gartale Hellow Milinoste. -Bulbos. Aniller Destir de Micren 5 Marillas gas Alter Gen hay we have a series of the series El mores de modern con la llove secreta Il meetro 8/9/04 untrong Repa al infaculte worde hallonla? retino. time eq

popula str consida en. la mero de la tutación the entailist el blico mar fairl he los hos (23) Benisan el regreso a OZ de Malta Ma por sonita



Se non

de un

es asis f

ailinguo.




da

tel Conor/s/schill

Ceri llenzo

augustia incusaria.









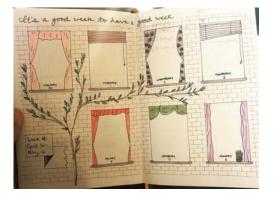


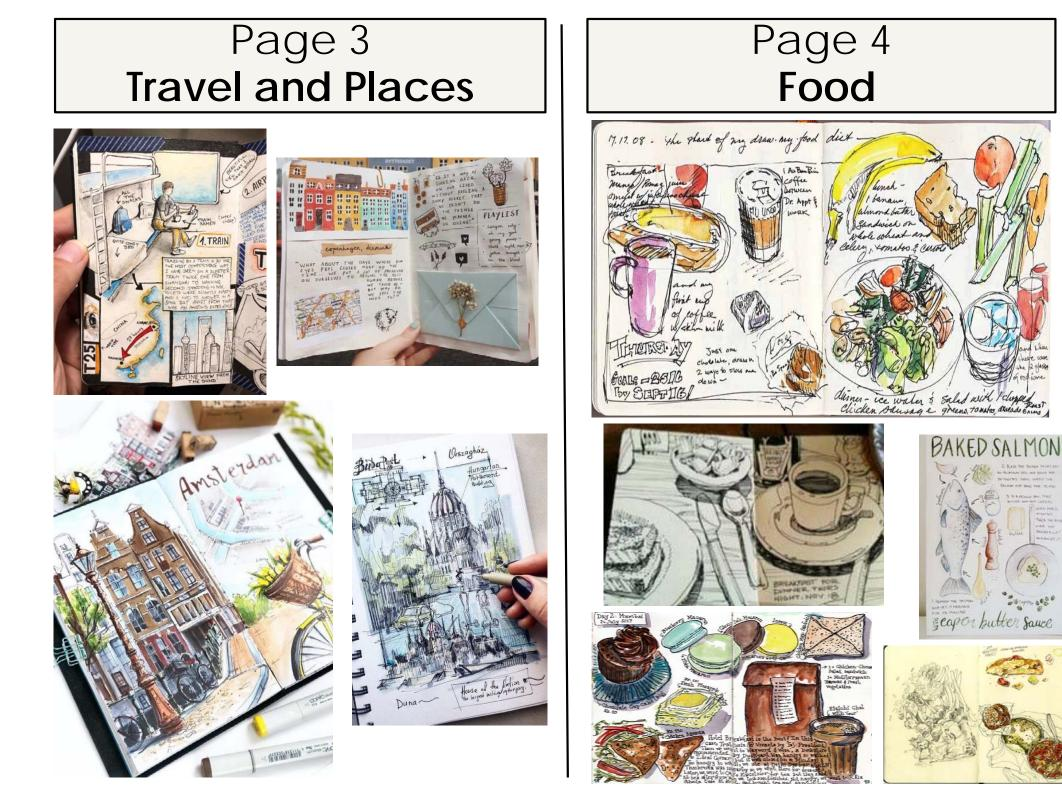


Page 2 Outside









Page 5 Doors





Page 6 Windows

















+


Page 8 Water

1 1 HH











"MAKE YOUR CHARACTER WANT SOMETHING EVEN IF IT'S ONLY A GLASS OF WATER" " " Nomenber hearing on reading The above guose from some femous writes but it can readenber who -- Whe it Tom Robern ? Annue Peng? Kunt Vornegut? Magaut athord? who? Uranda Le Guin? who? at any rafe my variation on that concept is: "Down





Page 9 Possessions








Page 10 Childhood Memories



Childhood





Page 11 Colour







Page 12 Nature












Page 13 Animals











Page 14 Family







Page 15 The Weather

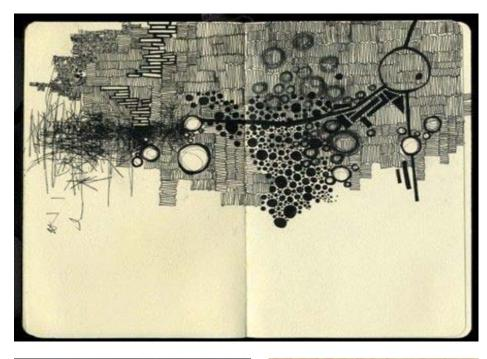










Page 16 Textures







Page 17 Favourite Film



USA 20 44 GONEGIR Drama Myster Thriller







Page 18 Favourite Book


















Page 19 Feelings and Emotions







Page 20 Smells







Page 21 Dreams










Page 22 Fears

















Page 24 Clothes





Page 25 Favourite Artist














Page 26 Favourite drawing tools









OF MY SPECTHILLY TOOLS. DEMUSE WI A PILOT VALES ITT FOUNTAUL FEN, NEDION ALE. WIGH I COULDGET MY HANDS WI A FILE NIE VALESITY. 211-2013



Page 27 The News









Page 28 Conflict





















e blue electric

land vision

of sound an

Page 30 Self Portrait





